Technical sheet:

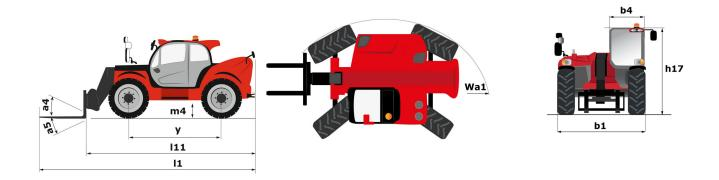
MHT 790 ST5






Capacities		Metric
Max. capacity		9000 kg
Load centre of gravity	С	600 mm
Max. lifting height		6.80 m
Max. outreach	rl	3.70 m
Weight and dimensions		
Overall length	l1	6.41 m
Unladen weight (with forks)		13160 kg
Ground clearance	m4	0.44 m
Wheelbase	у	2.87 m
Length to face of forks	12	5.21 m
Overall width	b1	2.47 m
Overall height	h17	2.50 m
Overall cab width	b4	0.93 m
Tilt-down angle	a5	125 °
Tilt-up angle	a4	12 °
External turning radius (over tyres)	Wa1	4.89 m
Forks length / width / section	1/e/s	1200 mm x 200 mm / 60 mm
Wheels	.,, 6, 6	.255 255 , 55
Number of front wheels / rear wheels		2/2
Drive wheels (front / rear)		2/2
Steering mode		2 wheel steer, 4 wheel steer, Crab mode
Engine		2 mice. oteen, 1 mice. oteen, olab mode
Engine brand		Yanmar
Engine norm		Stage V / Tier 4
Engine model		4TN107FHT-5SMUF
Number of cylinders / Capacity of cylinders		4 - 4567 cm³
I.C. Engine power rating / Power (kW)		143 Hp / 105 kW
Max. torque / Engine rotation		602 Nm@1500 rpm
Engine cooling system		Water
Battery / Batteries capacity		12 V / 180 Ah
Transmission		
Transmission type		Hydrostatic
Number of gears (forward / reverse)		2 / 2
Max. travel speed		35 km/h
Parking brake		Automatic negative parking brake
Service brake		Oil-immersed multi-discs braking on front & rear axles
Hydraulics		
Hydraulic pump type		Load sensing pump
Hydraulic flow - Pressure		185 I/min - 270 bar
Tank capacities		100 I/IIIII 270 Bui
Engine oil		13 l
Hydraulic oil		151
Fuel tank		165
Diesel Exhaust fluid (AdBlue® type)		20
Miscellaneous		201
Safety cab homologation		DODG FORG ask (level 2)
oarety can nomologation		ROPS - FOPS cab (level 2)

MHT 790 ST5 - Dimensional drawing




MHT 790 ST5 - Load chart


Machine on tyres with cylinder handler CH (Metric)




Machine on tyres with tyre handler TH (Metric)



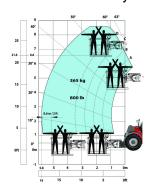
Machine on tyres with forks LC 600 mm Metric




Machine on tyres with jib Metric



Machine on tyres with platform Metric



Machine on tyres with winch Metric







Siège Social 430 rue de l'Aubinière - 44150 Ancenis Cedex - France Tel: +33(0)2 40 09 10 11 - Fax: +33 (0)2 40 09 10 97 www.manitou.com



This brochure describes versions and configuration options for Manitou products which may be fitted with different equipment. The equipment described in this brochure may be standard, optional or not available depending on version. Manitou reserves the right to change the specifications shown and described at any time and without prior warning. The manufacturer is not liable for the specifications given. For more information, contact your Manitou dealer. Non-contractual document. Product descriptions may differ from actual products. List of specifications is not comprehensive. The logos and visual identity of the company are the property of Manitou and may not be used without authorisation. All rights reserved. The photos and diagrams contained in thisbrochure are provided for information only.

MANITOU BF SA - Limited company with board of directors - Share capital: 39,668,399 euros - 857 802 508 RCS Nantes